





HEATING & COOLING SOLUTIONS





All air conditioners claim to offer you comfort. At Daikin we aim to offer you more, with something we call 'Comfort by design'. This relates to our passion for designing and engineering smart technologies to ensure your comfort levels are maximised.

Our commitment to your comfort is demonstrated in our global focus on research and development, and the establishment of our own world-class Australian manufacturing facility.

Daikin's recognised as an expert in air conditioning. In fact, we are Here are just some of our recent smart technologies: the only company in the world to make both air conditioners and refrigerants which enables us to provide products that are world leading in performance, quality and reliability.

Daikin's extensive product range can be found in homes, offices, hotels and shops across Australia and around the world.

AUSTRALIA'S MOST ENERGY EFFICIENT SPLIT SYSTEM

Daikin's US7 (FTXZ25) now boasts an impressive 7 star efficiency.

R32 REFRIGERANT INTEGRATION

Our range of split systems, US7, Zena, & P-Series, have been designed to take advantage of the efficiency & performance of R32 refrigerant.

SMARTPHONE CONTROL

For added convenience, we've created an app to give you climate control at your fingertips.


THE SENSITIVE CHOICE

Daikin's advanced air purifying filtration system was rewarded by The National Asthma Council making it the only split system to be authorised to use the Sensitive Choice symbol.



CONTENTS

DAIKIN TECHNOLOGY	P4
US7	P6
ZENA	P8
P SERIES	P10
FLOOR STANDING UNITS	P12
D MOBILE APP	P13
MULTI SPLIT SERIES	P14
SENSITIVE CHOICE	P16
AIR PURIFIERS	P16
WHY CHOOSE A DAIKIN DEALER?	P17
PRODUCT SPECIFICATIONS	P18



DELIVERING COMFORT AND ENERGY EFFICIENCY FOR YOUR HOME

For over 90 years, Daikin has invested heavily in Research and Development to deliver more effective climate control for you and your family. Daikin technologies help make Daikin air conditioners energy efficient, powerful, durable and easy to use.



COMFORT REINVENTED

ALL NEW R32 REFRIGERANT

With a lower global warming potential and a higher refrigeration torque, Daikin's Reluctance potential than conventional refrigerants such as R410a, R32 systems DC motor can boost can deliver more efficient heating and cooling with less risk of harm to the environment.

DC motor can boost efficiency by up to 40% more than conventional

Our new Split Systems including the US7, Zena and the P–Series have lower rotational speeds been designed for superior performance and energy efficiency using where most air conditioners the new R32 refrigerant. operate.

DAIKIN'S TECHNOLOGY

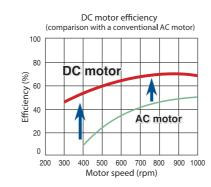
Advanced technologies are included in Daikin's outdoor machine to deliver superior comfort whilst keeping operational costs down. These include Daikin's unique Swing Compressor, Reluctance DC Motor as well our Inverter technology.

RELUCTANCE DC MOTORS –
Daikin's Reluctance DC motor
utilizes powerful neodymium
magnets that are 10 times
stronger than conventional
ferrite magnets. By maximizing

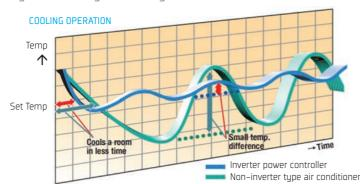


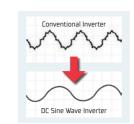
FERRITE MAGNET NEODYMIUM MAGNET

torque, Daikin's Reluctance DC motor can boost efficiency by up to 40% more than conventional motors, particularly at lower rotational speeds where most air conditioners operate.



INVERTER TECHNOLOGY – An inverter system works like the accelerator of a car, gently increasing or decreasing power. They reach the desired temperature quicker and steadily maintain it without fluctuations. That means uninterrupted comfort and significant savings on running costs.





To further enhance the inverter technology, Daikin's outdoor units now feature DC Sine Wave Inverter Technology, for smoother motor rotation, resulting in both lower operating noise levels and improved energy efficiency.

SWING COMPRESSOR – In contrast to a rotary compressor, the smooth operation of Daikin's patented swing compressor reduces frictional losses, improving both the efficiency of the compression process and overall system reliability. Swing



NEO AERO SPIRAL

Daikin used air flow analysis techniques developed by NASA to design the Neo Aero Spiral Fan. Unique to Daikin, the Neo Aero Spiral Fan blade tips are shaped to reduce air turbulence across the surface of the fan, for quieter, more efficient operation.



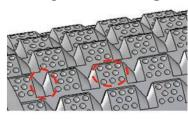
SUPER AERO GRILLES

Daikin's Super Aero Grilles have also been designed for high air flow volume. Aero grilles not only look good, but help make your air conditioner efficient and reduce operating noise levels.

HYPER SAW EDGE FAN

Developed to further enhance the efficiency of Daikin's saw edge fan

blades, the addition of dimples at the rear of the blade smoothes air flow over the blade surface, reducing turbulence which in turn results in a quieter, more efficient means of delivering comfort to your home.



PREDICTED MEAN VOTE (PMV) CONTROL

In automatic mode, Predicted Mean Vote control measures indoor and outdoor temperatures to calculate the ideal room temperature. As conditions change throughout the day, PMV Control gently adjusts your room temperature, maintaining an optimum balance between efficiency and comfort.

Note: Not all features are available on all models

P4 P



AS SMART AS IT IS STYLISH

COOLING

COOL DRY

HEAT HUMDRY

TEMP C

45/61

'US7' is an abbreviation of its original product name in Japan, Ururu Sarara 7. The English translation of 'Ururu Sarara' refers both to the humidification and dehumidification functions that distinguish this Split System from every other. Packed with advanced technology that you'd expect from a Daikin, it's Australia's most energy efficient split system.



OTHER ADVANCED FEATURES

AUTOMATIC SELF CLEANING FILTER – An internal brush automatically removes dust from US7's air filter, helping to maintain stable airflow and reducing power consumption.

2-AREA INTELLIGENT EYE – The 2-area intelligent eye sensor controls comfort in two ways. If the room is empty for 20 minutes, it automatically starts saving energy. As soon as someone enters, it immediately returns to the original setting. The intelligent eye can also direct airflow to you for powerful heating and cooling or away from you for draft-free comfort.

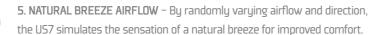
smartphone control adaptor (BRP072A42) can be purchased. Wi-Fi connection lets you set and even schedule the temperature from anywhere using the D-Mobile app via Android and Apple systems. So you can manage the unit when away from home, offering optimal climate control while saving energy. *Coming Early 2015

7 REASONS TO CHOOSE THE US7

1. AUSTRALIA'S MOST ENERGY EFFICIENT SPLIT SYSTEM – US7 is the first Split System in Australia to be awarded a 7–star 'Super Efficiency' rating*.



- 2. **R32 REFRIGERANT** R32 is the next generation in refrigerants that enables increased energy efficiency and has a substantially lower 'Global Warming Potential Factor' than refrigerant R410A, providing less risk of harm to the environment.
- **3. POWERFUL DEHUMIDIFICATION CONTROL** Advanced dehumidification technology cleverly reduces humidity for increased comfort without changing room temperature.
- **4. ADVANCED HUMIDIFICATION** Excessively dry air can cause dry skin and a sore throat. Our advanced humidification unit draws moisture from outdoor air to make you feel warmer and more comfy.



6. COANDA AIRFLOW TECHNOLOGY – For greater temperature distribution, the advanced louvre design creates what is known as the Coanda Effect, streaming air upwards along the ceiling for a longer reach of up to 12 metres.

7. ADVANCED TWO-STAGE FILTRATION – The outdoor unit removes carbon monoxide, exhaust gasses and bad odours via a thermal catalyst. The indoor unit's flash streamer technology removes mould, formaldehyde and other allergens from the air.

*2.5kW model, as at 22/10/14 - visit www.energyrating.gov.au for details

BASIC SPECIFICATIONS

INDOOR UNIT		FTXZ25NV1B	FTXZ35NV1B	FTXZ50NV1B
OUTDOOR UNIT		RXZ25NV1B	RXZ35NV1B	RXZ50NV1B
Rated Capacity	Cool (kW)	2.5	3.5	5.0
	Heat (kW)	3.6	5	6.3
Capacity Range	Cool (kW)	0.6-3.9	0.6-5.3	0.6-5.8
	Heat (kW)	0.6-7.5	0.6-9.0	0.6-9.4
Energy Label/Star Ratings	Cool	7	5.5	3.5
	Heat	7	5.5	4.5
A.E.E.R/A.C.O.P	Cool/Heat	5.90/5.77	5.12/5.03	4.23/4.59
Dimensions (HxWxD)	Indoor (mm)	295x798x372	295x798x372	295x798x372
	Outdoor (mm)	693x795x300		693x795x300

Full product specifications – page 18



P6 P



DESIGNED TO IMPRESS

While Zena's advanced features stand out, its stylish and elegant design seamlessly integrates into the modern home. Engineered in Europe with the latest technology including built in Wi-Fi connection for smartphone control, Zena is available in silver finish or a pure matte white finish.



OTHER ADVANCED FEATURES

Other features include standby power function, econo mode, 24 hour on/off timer and weekly timer that allows you to schedule 4 settings (on and off times and desired temperature) per day for each day of the week.

THE MAIN ATTRACTIONS

R32 REFRIGERANT – R32 is the next generation in refrigerants that enables increased energy efficiency and has a substantially lower 'Global Warming Potential Factor' than refrigerant R410A, providing less risk of harm to the environment.

FRESH AIR – A sophisticated titanium apatite photocatalytic deodorizing air purification filter traps even microscopic airborne dust particles, absorbs bacteria and viruses, and even breaks down odours.

3D AIRFLOW – **3D** Airflow combines vertical and horizontal auto–swing to circulate air for comfort wherever you are in the room.

PROGRAM DRY FUNCTION – Besides reducing humidity, this function automatically controls temperature and airflow rate and will cleverly switch into cooling mode if the room temperature rises too much.

INVERTER POWERFUL OPERATION – Push the POWERFUL button on the remote control and you'll be relieved with a cooling or heating boost for a 20-minute period, even if the unit's already operating at high capacity.



(a) (b) (c)

COMFORT MODE – When cooling, the advanced louvre design positions itself horizontally to prevent cold airflow from being blown directly onto the body. When heating, the louvre turns vertically downwards to drive warm air to the bottom of the room.

2-AREA INTELLIGENT EYE – The 2-area intelligent eye sensor controls comfort in two ways. If the room's empty for 20 minutes, it starts saving energy. When someone enters the room, it immediately returns to the original setting. It can also direct airflow to you for powerful heating and cooling or away from you for draft-free comfort.

BUILT IN WI-FI – Wi-Fi connection lets you set and forget. So you can manage the unit via the D-Mobile app when away from home, offering optimal temperature control while saving energy.

BASIC SPECIFICATIONS

INDOOR UNIT		FTXJ25PVMAW	FTXJ35PVMAW	FTXJ50PVMAW	FTXJ25PVMAS	FTXJ35PVMAS	FTXJ50PVMAS
OUTDOOR UNIT		RXJ25PVMA	RXJ35PVMA	RXJ50PVMA	RXJ25PVMA	RXJ35PVMA	RXJ50PVMA
Rated Capacity	Cool (kW)	2.5	3.5	5.0	2.5	3.5	5.0
	Heat (kW)	3.2	4.0	5.8	3.2	4.0	5.8
Capacity Range	Cool (kW)	1.3-3.2	1.4-4.0	1.7-5.5	1.3-3.2	1.4-4.0	1.7-5.5
	Heat (kW)	1.3-4.5	1.4-5.0	1.7-6.5	1.3-4.5	1.4-5.0	1.7-6.5
Energy Label/Star Ratings	Cool	4.5	3	2	4.5	3	2
	Heat	4.5	3.5	2.5	4.5	3.5	2.5
A.E.E.R/A.C.O.P	Cool/Heat	4.56/4.52	3.77/4.01	3.38/3.63	4.56/4.52	3.77/4.01	3.38/3.63
Dimensions (HxWxD)	Indoor (mm)	303x998x212	303x998x212	303x998x212	303x998x212	303x998x212	303x998x212
	Outdoor (mm)	550x765x285	550x765x285	735x825x300	550x765x285	550x765x285	735x825x300

Full product specifications - page 19

White Indoor Units

Silver Indoor Units



P8 P9



STYLED TO PERFORM

The P-Series was engineered for the modern home, with a sleek design that blends in and a brilliant performance that stands out. Created with smooth curves and high quality matte crystal white finish, it integrates perfectly with contemporary bedrooms and living areas. Not to mention its whisper quiet operation, high seasonal efficiency and superior comfort levels. The new wall mounted P-Series is the perfect solution for heating or cooling your home, creating a family sanctuary all year round.



OTHER ADVANCED FEATURES

Other features include standby power function, econo mode, 24 hour on/off timer and weekly timer that allows you to schedule 4 settings (on and off times and desired temperature) per day for each day of the week.

SMARTPHONE CONTROL ADAPTOR*

Optional external Wi-Fi adaptor

(BRP072A42) can be purchased.

Wi-Fi connection lets you set and
even schedule the temperature from
anywhere using the D-Mobile app via
Android and Apple systems. So you
can manage the unit when away from
home, offering optimal climate control
while saving energy. *Coming early 2015

WHERE COMFORT LIVES

R32 REFRIGERANT – R32 is the next generation in refrigerants that enables increased energy efficiency and has a substantially lower 'Global Warming Potential Factor' than refrigerant R410A, providing less risk of harm to the environment.

FRESH AIR – A sophisticated titanium air purification filter traps even microscopic airborne dust particles, absorbs bacteria and viruses, and even breaks down odours.

3D AIRFLOW – **3D** Airflow combines vertical and horizontal auto–swing to create an even distribution of air throughout the room, even to the far

PROGRAM DRY FUNCTION – Besides reducing humidity, this function automatically controls temperature and airflow rate and cleverly switches into cooling mode if the room temperature rises too much.

INVERTER POWERFUL OPERATION – Push the POWERFUL button on the remote control and you'll be relieved with a cooling or heating boost for a 20-minute period, even if the unit's already operating at high capacity.



COMFORT MODE – When cooling, the advanced louvre design positions itself horizontally to prevent cold airflow from being blown directly onto the body. When heating, the louvre turns vertically downwards to drive warm air to the bottom of the room.

2-AREA INTELLIGENT EYE* - The 2-area intelligent eye sensor controls comfort in two ways. If the room's empty for 20 minutes, it starts saving energy. When someone enters the room, it immediately returns to the original setting. It can also direct airflow to you for powerful heating and cooling or away from you for draft-free comfort.

DEMAND RESPONSE ENABLED DEVICE (DRED) – When optionally enabled, DRED allows your electricity provider to control the system at various pre-programmed levels to manage the demand on the power grid during peak demand.

BASIC SPECIFICATIONS

REVERSE CYCLE

KEVERSE CICLE										
INDOOR UNIT		FTXM20PVMA	FTXM25PVMA	FTXM35PVMA	FTXM46PVMA	FTXM50PVMA	FTXM60PVMA	FTXM71PVMA	FTXM85PVMA	FTXM95PVMA
OUTDOOR UNIT		RXM20PVMA	RXM25PVMA	RXM35PVMA	RXM46PVMA	RXM50PVMA	RXM60PVMA	RXM71PVMA	RXM85PVMA	RXM95PVMA
Rated Capacity	Cool (kW)	2.0	2.5	3.5	4.6	5.0	6.0	7.1	8.5	9.4
	Heat (kW)	2.7	3.2	3.7	4.7	6	7	7.5	9	10.3
Capacity Range	Cool (kW)	0.9-2.8	0.9-3.4	0.9-4.1	0.9-5.4	1.1-6.1	1.1-6.8	2.0-8.8	2.0-10.5	2.0-11.2
	Heat (kW)	0.9-4.3	0.9-5.0	0.9-5.1	1.0-6.6	1.0-7.7	1.0-8.3	1.9-10.4	1.9-11.6	1.9-12.0
Energy Label/Star Ratings	Cool	5	5	3.5	2.5	4	3	2.5	2	5
	Heat	5	5	5	3.5	4	3.5	3	2.5	5
A.E.E.R/A.C.O.P	Cool/Heat	4.82/4.54	4.85/4.88	4.05/4.54	3.69/3.84	4.22/4.21	3.86/4.06	3.51/3.79	3.31/3.62	3.27/3.28
Dimensions (HxWxD)	Indoor (mm)	295x800x215	295x800x215	295x800x215	295x800x215	340x1050x259	340x1050x259	340x1050x259	340x1200x259	340x1200x259
	Outdoor (mm)	550x765x285	550x765x285	550x765x285	735x825x300	735x825x300	735x825x300	770x900x320	990x940x320	990x940x320

COOLING ONLY

Full product specifications - page 20

INDOOR UNIT								
ווווט אטטטאוו		FTKM20PVMA	FTKM25PVMA	FTKM35PVMA	FTKM46PVMA	FTKM50PVMA	FTKM60PVMA	FTKM71PVMA
OUTDOOR UNIT		RKM20PVMA	RKM25PVMA	RKM35PVMA	RKM46PVMA	RKM50PVMA	RKM60PVMA	RKM71PVMA
Rated Capacity	Cool (kW)	2.0	2.5	3.5	4.6	5.0	6.0	7.1
Capacity Range	Cool (kW)	0.9-2.8	0.9-3.4	0.9-4.1	0.9-5.4	1.1-6.1	1.1-6.8	2.0-8.8
Energy Label/Star Ratings	Cool	5	5	3.5	2.5	4	3	2.5
A.E.E.R	Cool	4.82	4.85	4.05	3.69	4.22	3.86	3.51
Dimensions (HxWxD)	Indoor (mm)	295x800x215	295x800x215	295x800x215	295x800x215	340x1050x259	340x1050x259	340x1050x259
	Outdoor (mm)	550x765x285	550x765x285	550x765x285	735x825x300	735x825x300	735x825x300	770x900x320

Full product specifications - page 21

*2-Area intelligent eye applicable to 20 - 46 class only.

Pln

FLOOR STANDING UNITS



COMPACT & CONVENIENT

Daikin's floor standing units are compact and ideal for anyone wanting the convenience and easy access. They can even be semi-recessed into the wall or in an unused fireplace.

The units use either top, or top and bottom discharge vents to distribute air evenly through the room.



D-MOBILE



COMING EARLY 2015

WI-FI CONTROL FOR YOUR DAIKIN WALL MOUNTED SPLIT

D-Mobile puts your air conditioners frequently used functions at your finger tip with an easy to use app.

In conjunction with Daikin's BRP072A42 wireless LAN adaptor, the easy to use D-Mobile app lets you use your smartphone or tablet to operate your Daikin wall mounted air conditioning unit via Wi-Fi or the internet.

The D-Mobile app is available for download, free from the Apple App Store or Google Play.

PROGRAM DRY FUNCTION – Besides reducing humidity, this function automatically controls temperature and airflow rate and cleverly switches into cooling mode if the room temperature rises too much.

ECONO MODE – Econo mode limits the maximum power consumption of the system.

STANDBY POWER FUNCTION – When the system is not in use, power supply to the outdoor unit is turned off and the indoor unit switches to standby mode.

24-HOUR ON/OFF TIMER - The timer can be preset to start and stop at any time within a 24-hour period.


WEEKLY TIMER - Schedule 4 settings per day for each day of the week, programming on and off times and desired temperature.

CONTROLLER - The Floor Standing Split Systems come with a user friendly backlit remote controller that clearly and legibly displays the various functions including room temperature settings. It features a built-in weekly time clock that can be programmed to suit your personal lifestyle with up to four actions per day of the week.

FEATURES

FUNCTION	ZENA	P-SERIES	US7
Start/stop operation	1	✓	✓
Set operation mode: Auto/Cool/Heat/Fan/Dry	1	/	✓
Set temperature operation	✓	1	1
Set fan speed	✓	Х	Х
Set airflow direction	✓	Х	Х
Show room temperature	✓	✓	✓
Show outdoor temperature	✓	✓	1
Error notification	1	✓	✓
Set weekly schedule:			
- Start/stop operation			
- Select operation mode	✓	✓	✓
- Set temperature			
Maximum 4 actions per day			
Child lock	1	Х	Х
Password setting	1	1	1

To download the D-Mobile app, search 'Daikin Mobile Controller' in the Apple App Store or Google Play. It will appear as D-Mobile app once downloaded.



THREE WAYS TO CONNECT

- 1. Direct Connection: For locations without a Wi-Fi network, the app can wirelessly connect directly to the a wireless LAN adaptor equipped air conditioner, when in range.
- 2. Wi-Fi Connection: A wireless LAN adaptor equipped air conditioner can easily be joined to a local Wi-Fi network. Once connected, the system can be controlled from any networked Android or iOS device.
- 3. Internet Connection: Monitor and control your system from virtually anywhere, adjusting temperature and setting for a comfortable environment ready for when you arrive home. With no subscription costs from Daikin, all you need is a permanent internet connection for Wi-Fi network, and an internet connection for your phone or tablet.

BASIC SPECIFICATIONS

INDOOR UNIT		FVXS25KV1A	FVXS35LV1A	FVXS50LVMA	FVXS60LVMA	FVXS71LVMA
OUTDOOR UNIT		RXS25LAVMA	RXS35LAVMA	RXS50LAVMA	RXS60LAVMA	RXS71LAVMA
Rated Capacity	Cool (kW)	2.5	3.5	5.0	6.0	7.1
	Heat (kW)	3.3	4.4	5.8	7.0	7.65
Capacity Range	Cool (kW)	1.3-3.0	1.7-3.8	1.7-5.6	2.3-6.7	3.0-8.5
	Heat (kW)	1.3-4.5	1.7-5.0	1.7-8.1	2.3-9.0	3.0-10.0
Energy Label/ Star Ratings	Cool	3.5	3	3	2.5	2
	Heat	3.5	3	2.5	2	2
A.E.E.R/A.C.O.P	Cool/Heat	4.12/4.18	3.77/3.75	3.82/3.63	3.51/3.44	3.32/3.45
Dimensions (HxWxD)	Indoor (mm)	600x700x210	600x700x210	770x850x290	770x850x290	770x850x290
	Outdoor (mm)	550x765x285	735x825x300	735x825x300	770x900x320	990 x 940 x 320

Full product specifications – page 22

DAIKIN



MAKE EVERY ROOM A COMFORT ZONE

If you're after multi room air conditioning, Daikin's Super Multi NX and Super Multi Plus are the clever choice. It takes only one Super Multi NX outdoor unit to maintain advanced comfort in up to five rooms and up to nine rooms with the Super Multi Plus.

This not only optimises comfort but saves on running costs by only heating or cooling rooms as required.

DESIGN FLEXIBILITY & CONTROL

conditioners use a single outdoor unit connected to multiple indoor a high COP (coefficient of performance) even when multiple indoor units, thus reducing the necessary outdoor installation space and units operate simultaneously for long periods of time. simplifying the installation.

INDOOR OPTIONS - Daikin Super Multi outdoor units can be connected to a smart-looking range of wall mounted, duct connected, floor standing, ceiling suspended and cassette type indoor units to suit different needs and installation requirements of each individual room.

INDIVIDUAL CONTROL – The individual indoor units in different rooms can be controlled independently. The priority-room setting function lets you specify a room to receive preference in air conditioning operation.

CONVENIENT REMOTE CONTROL OPTIONS – A variety of convenient controller systems permit individual control of settings such as temperature, air-flow volume and operation duration.

DESIGN FLEXIBILITY & EASY INSTALLATION – Daikin's Multi room air ENERGY EFFICIENCY – DC inverter control allows the unit to achieve

For more information, please refer to the Super Multi NX &Super Multi Plus brochures.



SUPER MULTI NX



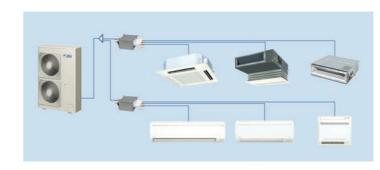
OUTDOOR UNIT:

MODEL		MODEL NAME	CAPACITY CLASS
	5 H 6 I	3MKS58LVMA9	5.8kW
	Cooling Only	3MKS68LVMA9	6.8kW
Connectable to up to 3 indoor units		3MXS52LVMA9	5.2kW
	Reverse Cycle	3MXS68LVMA9	6.8kW
Connectable to water 4 indeed with	Cooling Only	4MKS80LVMA9	8.0kW
Connectable to up to 4 indoor units	Reverse Cycle	4MXS80LVMA9	8.0kW
5	Cooling Only	5MKS100LVMA9	10.0kW
Connectable to up to 5 indoor units	Reverse Cycle	5MXS100LVMA9	10.0kW

INDOOR UNIT

MODEL	CAPACITY CLASS	2.0kW	2.5kW	3.5kW	5.0kW	6.0kW	7.1kW
Wall-mounted	Cooling only	FTKS20K	FTKS25K			FTKS60KA	FTKS71KA
	Reverse Cycle	FTXS20K	FTXS25K	FTXS35K	FTXS50KA	FTXS60KA	FTXS71KA
Duct-connected – 700mm width	Cooling only		CDKS25EA	CDKS35EA			
	Reverse Cycle		CDXS25EA	CDXS35EA			
Duct-connected - 900/1,100mm width	Cooling only		CDKS25C	CDKS35C	CDKS50C	CDKS60C	
	Reverse Cycle		FDXS25C	FDXS35C	FDXS50C	FDXS60C	
Floor-standing	Reverse Cycle		FVXS25K	FVXS35K	FVXS50K		
Floor/ceiling-suspended dual	Reverse Cycle		FLXS25B	FLXS35G	FLXS50G	FLXS60G	
Compact multi flow ceiling-mounted	Cooling only		FFQ25B	FFQ35B	FFQ50B	FFQ60B	
cassette	Reverse Cycle		FFQ25B	FFQ35B	FFQ50B	FFQ60B	

SUPER MULTI PLUS




OUTDOOR UNIT

MODEL		MODEL NAME	CAPACITY CLASS
Canada blata un ta Cindan unita	Cooling Only	RMKS112LV1A	11.2kW
Connectable to up to 6 indoor units	Reverse Cycle	RMXS112LV1A	11.2kW
Canadahlata wata O iadaa waita	Cooling Only	RMKS140LV1A	14.0kW
Connectable to up to 8 indoor units	Reverse Cycle	RMXS140LV1A	14.0kW
Canadahlata wata O indaa waita	Cooling Only	RMKS160LV1A	15.5kW
Connectable to up to 9 indoor units	Reverse Cycle	RMXS160LV1A	15.5kW

INDOOR UNIT

MODEL	CAPACITY CLASS	2.0kW	2.5kW	3.5kW	5.0kW	6.0kW	7.1kW
Wall-mounted	Cooling only	FTKS20K	FTKS25K	FTKS35K	FTKS50KA	FTKS60KA	FTKS71KA
	Reverse Cycle	FTXS20K	FTXS25K	FTXS35K	FTXS50KA	FTXS60KA	FTXS71KA
Duct-connected – 700mm width	Cooling only		CDKS25EA	CDKS35EA			
	Reverse Cycle		CDXS25EA	CDXS35EA			
Duct-connected – 900/1,100mm width	Cooling only		CDKS25C	CDKS35C	CDKS50C	CDKS60C	
	Reverse Cycle		FDXS25C	FDXS35C	FDXS50C	FDXS60C	
Floor-standing	Reverse Cycle		FVXS25K	FVXS35K	FVXS50K		
Floor/ceiling–suspended dual	Reverse Cycle		FLXS25B	FLXS35G	FLXS50G	FLXS60G	
Ceiling-mounted cassette	Cooling only			FCQ35B	FCQ50B	FCQ60B	FCQ71B
	Reverse Cycle			FCQ35B	FCQ50B	FCQ60B	FCQ71B
Ceiling-mounted compact cassette	Cooling only		FFQ25B	FFQ35B	FFQ50B	FFQ60B	
	Reverse Cycle		FFQ25B	FFQ35B	FFQ50B	FFQ60B	
Ceiling-mounted built-in	Cooling only					FBQ60B	FBQ71B
	Reverse Cycle					FBQ60B	FBQ71B
Ceiling-suspended	Cooling only			FHQ35B	FHQ50B	FHQ60B	
	Reverse Cycle			FH035B	FH050B	FH060B	

P14 P15



THE SENSITIVE CHOICE FOR YOUR HOME

We're proud of our innovations. So we're pleased to announce that Daikin is the only Split System to receive approval from The National Asthma Council Australia. They introduced the Sensitive Choice® program to help identify products better suited for people who suffer from asthma and allergies. Daikin Split Systems are recognised by the Sensitive Choice® program, and carry the Blue Butterfly

DAIKIN CARES FOR YOUR AIR

SPLIT SYSTEMS

All Daikin Split Systems are designed with an air-purifying filter. Many are fitted with a more advanced Titanium Apatite Photocatalytic Air-Purifying filter. These filters not only trap most microscopic airborne particles, but also assist to decompose odours, absorb and deactivate bacteria and viruses. Music to the ears of every sensitive nose.

DAIKIN AIR PURIFIERS

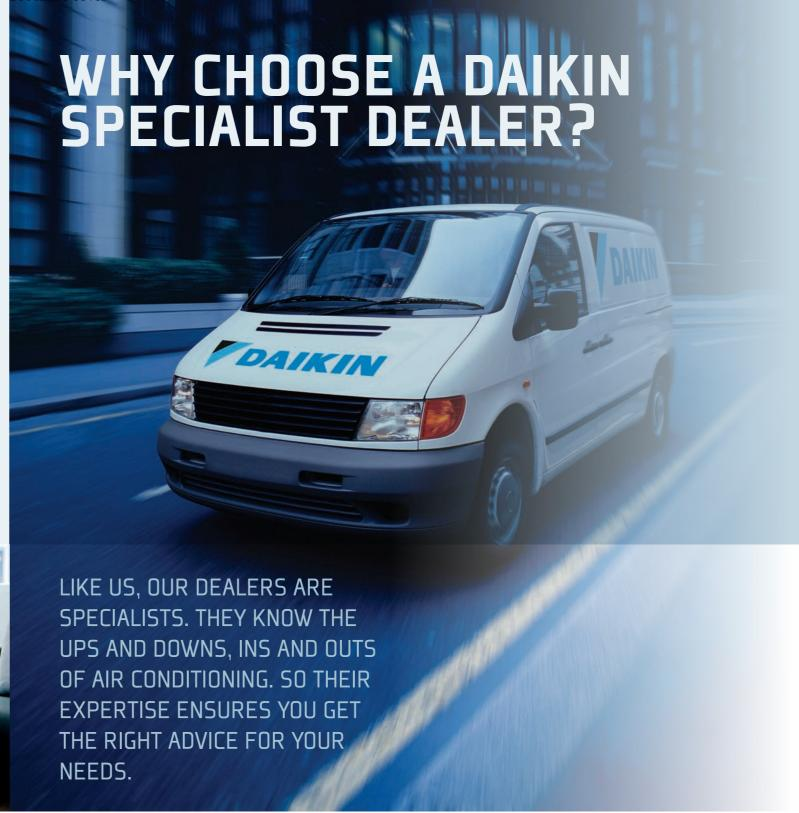
Daikin air purifiers turn your home into the great indoors with advanced technology and quiet operation. Ideal for family members who suffer from asthma, hay fever or allergies.

They pack a 6-layer powerful decomposition and removal system to help eliminate bacteria, airborne particles, allergens, pollen and unpleasant odours. Approved by The National Asthma Council Australia, Daikin Air Purifiers are authorized to display the Sensitive 2. Steamer discharge unit Choice® butterfly symbol.



6-LAYER REMOVAL SYSTEM

- 1. Prefilter
- 3. Plasma ionizer
- 4. Electrostatic dust collection filter
- 5. Titanium apatite photocatalytic filter
- 6. Deodorising catalyst filter



Daikin Specialist Dealers provide custom designed solutions for your home through an in-home quotation. Dealers will not only supply and install the best possible air conditioning solution but will also provide ongoing maintenance to ensure peak efficient performance over the life of the system.

As one of the world's leading brands, Daikin also offers a world-class service department, including an in-house call centre, spare parts division and technical support centre. Our passion is to ensure you feel comfortable all the way.











US7 (Reverse Cycle)

PRODUCT SPECIFICATION

INDOOR UNIT		FTXZ25NV1B	FTXZ35NV1B	FTXZ50NV1B
OUTDOOR UNIT		RXZ25NV1B	RXZ35NV1B	RXZ50NV1B
Rated Capacity	Cool (kW)	2.5	3.5	5.0
	Heat (kW)	3.6	5.0	6.3
Capacity Range	Cool (kW)	0.6-3.9	0.6-5.3	0.6-5.8
	Heat (kW)	0.6-7.5	0.6-9.0	0.6-9.4
Indoor Airflow Rate (Hi)	Cool (I/s)	177	203	250
	Heat (I/s)	195	221	240
Indoor Fan Speeds		5 :	steps, quiet and automa	tic
Energy Label/Star Ratings	Cool	7	5.5	3.5
	Heat	7	5.5	4.5
Front Panel Colour			White	
Power Supply			1 phase, 220–240, 50Hz	<u></u>
Power Input (Rated)	Cool (kW)	0.42	0.68	1.18
	Heat (kW)	0.62	0.99	1.37
E.E.R/C.O.P	Cool/Heat	5.95/5.81	5.15/5.05	4.24/4.60
A.E.E.R/A.C.O.P	Cool/Heat	5.90/5.77	5.12/5.03	4.23/4.59
Dimensions (HxWxD)	Indoor (mm)	295x798x372	295x798x372	295x798x372
	Outdoor (mm)	693x795x300	693x795x300	693x795x300
Weight	Indoor (kg)	15	15	15
	Outdoor (kg)	50	50	50
Compressor Type		Her	metically sealed swing t	:ype
Refrigerant Type			R32	
Max Pipe Length	(m)	10	10	10
Max Level Difference	(m)	8	8	8
Pipe Sizes	Liquid (mm)	6.4	6.4	6.4
	Gas (mm)	9.5	9.5	9.5
Outdoor Operating Range (outdoor temp)	Cool (°CDB)		-10 to 43	
	Heat (∘CWB)		-20 to 18	
Indoor Sound Level (H/SL)	Cool (dBA)	38/19	42/19	47/23
	Heat (dBA)	39/19	42/19	44/24
Outdoor Sound Level (H)	Cool (dBA)	46	48	49
	Heat (dBA)	46	48	50
Outdoor EPA Sound Power Level (H)	Cool (dBA)	59	61	63
	Heat (dBA)	59	61	64

ZENA (Reverse Cycle)



INDOOR UNIT		FTXJ25PVMAW	FTXJ35PVMAW	FTXJ50PVMAW	FTXJ25PVMAS	FTXJ35PVMAS	FTXJ50PVMAS
OUTDOOR UNIT		RXJ25PVMA	RXJ35PVMA	RXJ50PVMA	RXJ25PVMA	RXJ35PVMA	RXJ50PVMA
Rated Capacity	Cool (kW)	2.5	3.5	5.0	2.5	3.5	5.0
	Heat (kW)	3.2	4.0	5.8	3.2	4.0	5.8
Capacity Range	Cool (kW)	1.3-3.2	1.4-4.0	1.7-5.5	1.3-3.2	1.4-4.0	1.7-5.5
	Heat (kW)	1.3-4.5	1.4-5.0	1.7-6.5	1.3-4.5	1.4-5.0	1.7-6.5
Indoor Airflow Rate (Hi)	Cool (I/s)	138	177	180	138	177	180
	Heat (l/s)	173	198	207	173	198	207
Indoor Fan Speeds		5 step	s, quiet and automa	atic	5 ste	ps, quiet and auton	natic
Energy Label/Star Ratings	Cool	4.5	3	2	4.5	3	2
	Heat	4.5	3.5	2.5	4.5	3.5	2.5
Front Panel Colour			White			Silver	
Power Supply				1 phase, 220)-240, 50Hz		
Power Input (Rated)	Cool (kW)	0.54	0.92	1.47	0.54	0.92	1.47
	Heat (kW)	0.7	0.99	1.59	0.7	0.99	1.59
E.E.R/C.O.P	Cool/Heat	4.63/4.57	3.80/4.04	3.40/3.65	4.63/4.57	3.80/4.04	3.40/3.65
A.E.E.R/A.C.O.P	Cool/Heat	4.56/4.52	3.77/4.01	3.38/3.63	4.56/4.52	3.77/4.01	3.38/3.63
Dimensions (HxWxD)	Indoor (mm)	303x998x212	303x998x212	303x998x212	303x998x212	303x998x212	303x998x212
	Outdoor (mm)	550x765x285	550x765x285	735x825x300	550x765x285	550x765x285	735x825x300
Weight	Indoor (kg)	12	12	12	12	12	12
	Outdoor (kg)	34	34	47	34	34	47
Compressor Type		Hermetica	lly Sealed Swing Typ	De	Herm	etically Sealed Swin	g Type
Refrigerant Type			R32			R32	
Max Pipe Length	(m)	20	20	30	20	20	30
Max Level Difference	(m)	15	15	20	15	15	20
Pipe Sizes	Liquid (mm)	б.4	Б.4	б.4	6.4	Б.4	6.4
	Gas (mm)	9.5	9.5	12.7	9.5	9.5	12.7
Outdoor Operating Range	Cool (∘CDB)		-10 to 46			-10 to 46	
(outdoor temp)	Heat (∘CWB)		-15 to 18			-15 to 18	
Indoor Sound Level (H/SL)	Cool (dBA)	38/19	45/20	46/32	38/19	45/20	46/32
	Heat (dBA)	41/19	45/20	47/32	41/19	45/20	47/32
Outdoor Sound Level (H/SL)	Cool (dBA)	46/43	48/45	48/45	46/43	48/45	48/45
	Heat (dBA)	47/44	48/45	48/45	47/44	48/45	48/45
Outdoor EPA Sound Power Level (H)	Cool (dBA)	58	60	60	58	60	60
	Heat (dBA)	59	60	60	59	60	60

White Indoor Units

Silver Indoor Units

P19 P18













P-SERIES (Reverse Cycle)

INDOOR UNIT		FTXM20PVMA	FTXM25PVMA	FTXM35PVMA	FTXM46PVMA	FTXM50PVMA	FTXM60PVMA	FTXM71PVMA	FTXM85PVMA	FTXM95PVMA
OUTDOOR UNIT		RXM20PVMA	RXM25PVMA	RXM35PVMA	RXM46PVMA	RXM50PVMA	RXM60PVMA	RXM71PVMA	RXM85PVMA	RXM95PVMA
Rated Capacity	Cool (kW)	2.0	2.5	3.5	4.6	5.0	6.0	7.1	8.5	9.4
	Heat (kW)	2.7	3.2	3.7	4.7	6.0	7.0	7.5	9.0	10.3
Capacity Range	Cool (kW)	0.9-2.8	0.9-3.4	0.9-4.1	0.9-5.4	1.1-6.1	1.1-6.8	2.0-8.8	2.0-10.5	2.0-11.2
	Heat (kW)	0.9-4.3	0.9-5.0	0.9-5.1	1.0-6.6	1.0-7.7	1.0-8.3	1.9-10.4	1.9-11.6	1.9-12.0
Indoor Airflow Rate (Hi)	Cool (I/s)	165	155	163	175	278	302	358	358	372
	Heat (l/s)	165	163	182	177	287	313	335	422	413
Indoor Fan Speeds					5 ste	ps, quiet and autor	natic			
Energy Label/Star Ratings	Cool	5	5	3.5	2.5	4	3	2.5	5	2
	Heat	5	5	5	3.5	4	3.5	3	2.5	2
Front Panel Colour						White				
Power Supply					1 p	hase, 220–240, 50)Hz			
Power Input (Rated)	Cool (kW)	0.41	0.51	0.86	1.24	1.18	1.55	1.94	2.49	2.79
	Heat (kW)	0.59	0.65	0.81	1.22	1.42	1.72	1.91	2.42	3.07
E.E.R/C.O.P	Cool/Heat	4.88/4.58	4.9/4.92	4.07/4.57	3.71/3.85	4.24/4.23	3.87/4.07	3.66/3.93	3.41/3.72	3.37/3.36
A.E.E.R/A.C.O.P	Cool/Heat	4.82/4.54	4.85/4.88	4.05/4.54	3.69/3.84	4.22/4.21	3.86/4.06	3.51/3.79	3.31/3.62	3.27/3.28
Dimensions (HxWxD)	Indoor (mm)	295x800x215	295x800x215	295x800x215	295x800x215	340x1050x259	340x1050x259	340x1050x259	340x1200x259	340x1200x25
	Outdoor (mm)	550x765x285	550x765x285	550x765x285	735x825x300	735x825x300	735x825x300	770x900x320	990x940x320	990x940x320
Weight	Indoor (kg)	9	10	10	10	15	15	15	17	18
	Outdoor (kg)	32	34	34	47	47	47	69	80	82
Compressor Type					Herme	etically Sealed Swin	g Type			
Refrigerant Type						R32				
Max Pipe Length	(m)	20	20	20	30	30	30	30	30	30
Max Level Difference	(m)	15	15	15	20	20	20	20	20	20
Pipe Sizes	Liquid (mm)	6.4	6.4	б.4	б.4	б.4	6.4	6.4	б.4	6.4
	Gas (mm)	9.5	9.5	9.5	12.7	12.7	12.7	15.9	15.9	15.9
Outdoor Operating Range	Cool (°CDB)					-10 to 46				
(outdoor temp)	Heat (°CWB)					-15 to 18				
Indoor Sound Level (H/SL)	Cool (dBA)	38/20	40/20	42/20	44/32	45/32	48/33	52/34	51/37	53/38
	Heat (dBA)	39/25	40/25	42/26	43/30	45/30	48/30	50/30	51/35	52/35
Outdoor Sound Level (H/SL)	Cool (dBA)	46/43	47/43	49/44	47/44	47/44	49/46	53/49	54/51	54/51
	Heat (dBA)	47/44	48/44	49/45	48/45	48/45	52/46	54/49	56/51	55/51
Outdoor EPA Sound	Cool (dBA)	58	59	61	59	59	61	65	66	66
Power Level (H)	Heat (dBA)	59		61	60	60	64	66	68	67

P-SERIES (Cooling Only)



PRUDULI SPECIFICA								
INDOOR UNIT		FTKM20PVMA	FTKM25PVMA	FTKM35PVMA	FTKM46PVMA	FTKM50PVMA	FTKM60PVMA	FTKM71PVMA
OUTDOOR UNIT		RKM20PVMA	RKM25PVMA	RKM35PVMA	RKM46PVMA	RKM50PVMA	RKM60PVMA	RKM71PVMA
Rated Capacity	Cool (kW)	2.0	2.5	3.5	4.6	5.0	6.0	7.1
Capacity Range	Cool (kW)	0.9-2.8	0.9-3.4	0.9-4.1	0.9-5.4	1.1-6.1	1.1-6.8	2.0-8.8
Indoor Airflow Rate (Hi)	Cool (I/s)	165	155	163	175	278	302	358
Indoor Fan Speeds				5 st	eps, quiet and autor	natic		
Energy Label/Star Ratings	Cool	5	5	3.5	2.5	4	3	2.5
Front Panel Colour					White			
Power Supply				1,	hase, 220–240, 50)Hz		
Power Input (Rated)	Cool (kW)	0.41	0.51	0.86	1.24	1.18	1.55	1.94
E.E.R	Cool	4.88	4.9	4.07	3.71	4.24	3.87	3.66
A.E.E.R	Cool	4.82	4.85	4.05	3.69	4.22	3.86	3.51
Dimensions (HxWxD)	Indoor (mm)	295x800x215	295x800x215	295x800x215	295x800x215	340x1050x259	340x1050x259	340x1050x259
	Outdoor (mm)	550x765x285	550x765x285	550x765x285	735x825x300	735x825x300	735x825x300	770x900x320
Weight	Indoor (kg)	9	10	10	10	15	15	15
	Outdoor (kg)	31	33	33	46	46	46	68
Compressor Type				Herm	etically Sealed Swin	g Type		
Refrigerant Type					R32			
Max Pipe Length	(m)	20	50	20	30	30	30	30
Max Level Difference	(m)	15	15	15	20	20	20	20
Pipe Sizes	Liquid (mm)	6.4	6.4	6.4	6.4	6.4	6.4	6.4
	Gas (mm)	9.5	9.5	9.5	12.7	12.7	12.7	15.9
Outdoor Operating Range (outdoor temp)	Cool (°CDB)				-10 to 46			
Indoor Sound Level (H/SL)	Cool (dBA)	38/20	40/20	42/20	44/32	45/32	48/33	52/34
Outdoor Sound Level (H/SL)	Cool (dBA)	46/43	47/43	49/44	47/44	47/44	49/46	53/49
Outdoor EPA Sound Power Level (H)	Cool (dBA)	58	59	61	59	59	61	65

P20








FLOOR STANDING UNITS (Reverse Cycle)

INDOOR UNIT		FVXS25KV1A	FVXS35LV1A	FVXS50LVMA	FVXS60LVMA	FVXS71LVMA
OUTDOOR UNIT		RXS25LAVMA	RXS35LAVMA	RXS50LAVMA	RXS60LAVMA	RXS71LAVMA
Rated Capacity	Cool (kW)	2.5	3.5	5.0	6.0	7.1
	Heat (kW)	3.3	4.4	5.8	7.0	7.65
Capacity Range	Cool (kW)	1.3-3.0	1.7-3.8	1.7-5.6	2.3-6.7	3.0-8.5
	Heat (kW)	1.3-4.5	1.7-5.0	1.7-8.1	2.3-9.0	3.0-10.0
Indoor Airflow Rate (Hi)	Cool (I/s)	137	147	260	292	273
	Heat (I/s)	147	157	285	285	317
Indoor Fan Speeds			5 s	teps, quiet and autom	atic	
Energy Label/ Star Ratings	Cool	3.5	3	3	2.5	2
	Heat	3.5	3	2.5	2	2
Front Panel Colour				White		
Power Supply			1	phase, 220–240V, 50	Hz	
Power Input (Rated)	Cool (kW)	0.59	0.92	1.3	1.7	2.13
	Heat (kW)	0.79	1.17	1.59	2.03	2.21
E.E.R/C.0.P	Cool/Heat	4.17/4.22	3.8/3.78	3.85 / 3.65	3.53/3.45	3.33 / 3.46
A.E.E.R/A.C.O.P	Cool/Heat	4.12/4.18	3.77/3.75	3.82/3.63	3.51/3.44	3.32/3.45
Dimensions (HxWxD)	Indoor (mm)	600x700x210	600x700x210	770x850x290	770x850x290	770x850x290
	Outdoor (mm)	550x765x285	735x825x300	735x825x300	770x900x320	990 x 940 x 320
Weight	Indoor (kg)	14	14	25	25	25
	Outdoor (kg)	34	46	46	71	80
Compressor Type			Herr	netically sealed swing	type	
Refrigerant Type				R410A		
Max Pipe Length	(m)	20	30	30	30	30
Max Level Difference	(m)	15	20	20	20	20
Refrigerant Pipe Size	Liquid (mm)	б.4	6.4	6.4	6.4	9.5
	Gas (mm)	9.5	12.7	12.7	12.7	15.9
Outdoor Operating Range (outdoor temp)	Cool (°CDB)	10 to 46	10 to 46	10 to 46	10 to 46	10 to 46
	Heat (∘CWB)	-15 to 18	-15 to 18	-15 to 18	-15 to 18	-15 to 18
ndoor Sound Level (H/SL)	Cool (dBA)	38/23	39/24	45/32	47/33	46/33
	Heat (dBA)	38/23	39/24	45/32	45/33	47/34
Outdoor Sound Level (H/L)	Cool (dBA)	46/43	47/44	47/44	49/46	52/49
	Heat (dBA)	47/44	48/45	48/45	49/46	54/50
Outdoor EPA Sound Power Level (H)	Cool (dBA)	60	61	61	63	66
	Heat (dBA)	61	62	62	63	66

FEATURES CHECKLIST

	FLOOR STANDING UNIT		WALL MOUNTED UNIT	
Reverse Cycle (Heating & Cooling)	FVXS25KV1A FVXS35LV1A FVXS50LVMA FVXS60LVMA FVXS71LVMA	FTXZ25NV1B FTXZ35NV1B FTXZ50NV1B	FTXM20PVMA FTXM25PVMA FTXM35PVMA FTXM46PVMA FTXM50PVMA FTXM60PVMA FTXM71PVMA FTXM85PVMA FTXM85PVMA	FTXJ25PVMAW FTXJ35PVMAW FTXJ50PVMAW FTXJ25PVMAS FTXJ35PVMAS FTXJ50PVMAS
Cooling Only			FTKM2OPVMA FTKM25PVMA FTKM35PVMA FTKM46PVMA FTKM50PVMA FTKM60PVMA FTKM71PVMA	
DC Inverter	✓	✓	✓	✓
PAM Control	/	✓	✓	✓
Standby Power Function	/	✓	✓	✓
Power-Airflow Dual Flaps		✓	✓	✓
Wider Angle Louvres	/	✓	✓	✓
Vertical Auto–Swing (up and down)	✓	✓	✓	✓
Horizontal Auto-Swing (left and right)		✓	✓	✓
3-D Airflow		✓	✓	✓
Circulation Airflow		✓		
Breeze Airflow		✓		
Comfortable Mode		······	<i>✓</i>	······
Indoor Unit Quiet Operation	√	<i>✓</i>	√	······
Outdoor Unit Quiet Operation	✓	✓	√	✓
Intelligent Eye			/ 1	
2-Area Intelligent Eye			/ 2	
Automatic Operation	······	······································	√³	
Program Dry Function	······································		······································	
Auto Fan Speed	······			
Hot Start	······································	······································		
Titanium Apatite Photocatalytic Air–Purifying Filter	√			
Air-Purifying Filter	· · · · · · · · · · · · · · · · · · ·	······································	······································	
Wipe Clean	<i>'</i>	······································	······································	······
Econo Mode	· · · · · · · · · · · · · · · · · · ·	······································	······································	······
Powerful Operation (Inverter & Non Inverter) LCD Wireless Remote Control	<i>\</i>	······································	······	······
Indoor Unit On/Off Timer	/	· · · · · · · · · · · · · · · · · · ·	/	✓ /
24-Hour On/Off Switch	./	./	./	./
Countdown Off Timer				
Quick Heating Timer				
Weekly Timer	J	······································	<i>J</i>	<i>J</i>
Night Set Mode	J	✓	<i>J</i>	√
Auto-Restart after Power Failure	✓	√	✓	<i>J</i>
Self-Diagnosis with Digital Display	/	✓	√	✓
Anticorrosion Treatment of Outdoor Heat Exchanger Fin	✓	✓	✓	✓
Demand Enabled Response (DRED)			√ ⁴	✓
Wireless LAN Connection		√ ⁵	√ ⁵	✓
Multi Colour Monitor Lamp				✓

¹ Only available for 5.0–9.5 kW Class
² Only available for 2.0–4.6 kW Class
³ Only available in Reverse Cycle Models
⁴ Standard for Reverse Cycle Models, Optional Accessory for Cooling Only Models
⁵ Optional Accessory



ASSUMPTIONS

All representations made in Daikin marketing and promotional material are based on the assumptions that the correct equipment has been selected, appropriately sized and installed in accordance with Daikin's installation instructions and standard industry practises.

QUALITY CERTIFICATIONS

Daikin Industries Limited was the first air conditioning equipment manufacturer in Japan to receive ISO 9001 certification. All Daikin manufacturing facilities have been certified to ISO 9001 Quality Management System requirements. ISO 9001 is a certificate for quality assurance concerning 'design, development, manufacturing, installation and related service' of products manufactured at that factory.

Daikin Australia Pty Limited (150 9001) QEC 23256 May 12, 2006 Sydney, Brisbane, Adelaide, Melbourne, Newcastle, Townsville, Perth, Auckland



Daikin Australia Pty Limited (ISO 14001) CEM 20437 October 27, 2006 Sydney, Brisbane, Adelaide, Melbourne, Perth



ENVIRONMENTAL CERTIFICATIONS

Daikin Industries Limited has received ISO 14001 Environmental Certification for the Daikin production facilities listed below. ISO 14001 is an international standard specifying requirement for an environmental management system, enabling an organisation to formulate policy and objectives, taking into account legislative requirements and information about significant environmental impacts. It applies to those environmental aspects within the organisation's control and over which it can be expected to have an influence.

The certification relates only to the environmental management system and does not constitute any endorsement of the products shipped from the facility by the International Organisation for Standardisation.

Head Office / Tokyo Office Shiga Plant (Japan) Sakai Plant (Japan) Daikin Industries Ltd (Thailand) Yodogawa Plant (Japan) Daikin Australia Ptu. Ltd. Certificate number: EC02J0355 Certificate number: EC99J2044 Certificate number: JQA-E-80009 Certificate number: JQA-E-90108 Certificate number: EC99J2057 Certificate number: ECM20437

Residential Air Conditioning Manufacturing Div (ISO 9001) JQA-0486 May 2, 1994 (Shiga Plant) Commercial Air Conditioning and Refrigeration Manufacturing Div (ISO 9001) JMI0107 December 28, 1992 (Kanaoka Factory and Rinkai Factory at Sakai Plant) Industrial System and Chiller Products Manufacturing Div (ISO 9001) JQA-0495 May 16, 1994 (Yodogawa Plant and Kanaoka Factory and Kishiwada Factory) **Daikin Europe N.V (ISO 9001)** Lloyd 928589.1 June 2, 1993







www.daikin.com.au

DEALER